Access to the coaching function



Treatment choice

Select the preset defined by your doctor or physiotherapist



Contact

EOVE 4 Boulevard Lucien Favre 64000 Pau - France

EOVE Phone: +33 (0)5 59 21 86 64


www.device.airliquidehealthcare.com



Air Liquide

Quick Guide for Patient

Coaching function

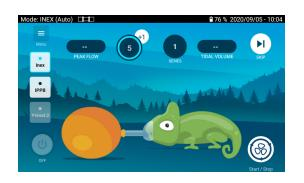


Air Liquide Healthcare is a world leader in medical gases, home healthcare, hygiene products and healthcare specialty ingredients. It aims to provide customers in the continuum of care from hospital to home with medical products, specialty ingredients and services that contribute to protecting vulnerable lives.

INEX Mode



Objective: help you to synchronize yourself with the treatment



Start / Stop the treatment



: number of cycles that you have to do

• Possibility to add until 10 cycles anytime during the session



: number of series already done

If needed, at the end of each series, you can start immediately a new one by clicking on "Skip the pause" button



IPPB Mode



Objective: permit to your lungs to inhale more air

Use a leak circuit

Beggining of the session:



2 Inhale/Exhale 3 times on your own to determine the target volume of the sessions





: number of cycles already done

• Leak indicator:

• green: the position of the mask is good




• orange: please position the mask better to avoid any leak

: manual trigger of the cycle

Session time

No

IPPB Mode



Target volume